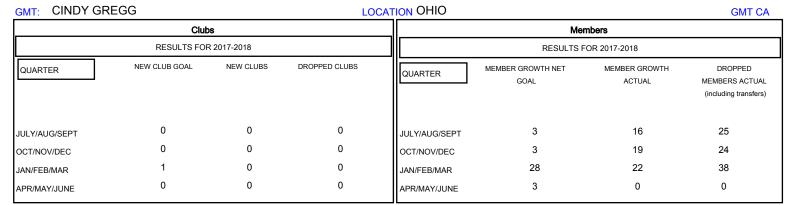
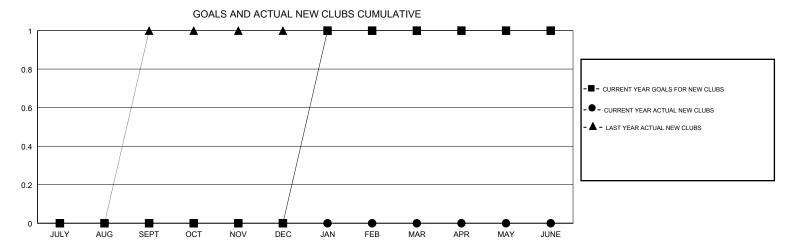


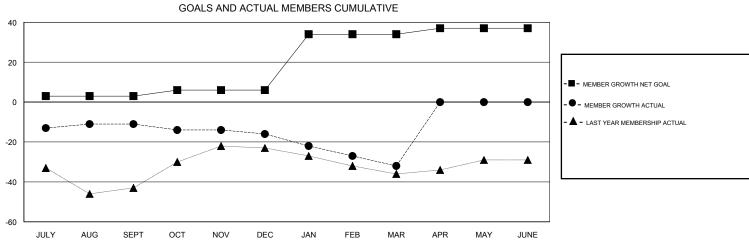
MONTHLY MEMBERSHIP PROGRESS REPORT

District 13 OH1

Results as of: 03/31/2018







DROPPED CLUBS: 0 DROPPED MEMBERS		27 CLUBS OF 59 ADDED 1 OR MORE NEW MEMBERS	GENDER DISTRIBU MALE FEMALE Women Percentage Fisca	1,339 (79.23%) 351 (20.77%)	
DECEASED	23	CLICK HERE FOR CUMULATIVE MEMBERSHIP DATA	TOTAL FAMILY UNIT MEMBERS		263
CLUB CANCELLED OTHER	0 64		FAMILY MEMBERS PAYING HALF DUES		135
TOTAL	87				